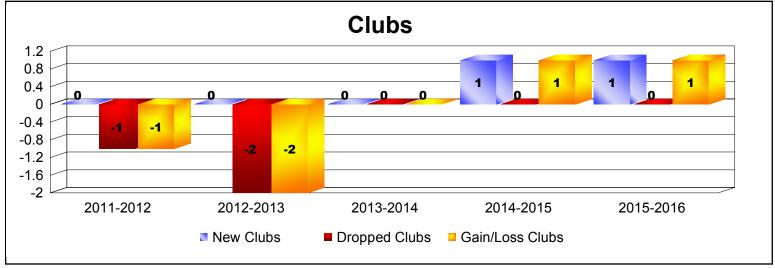
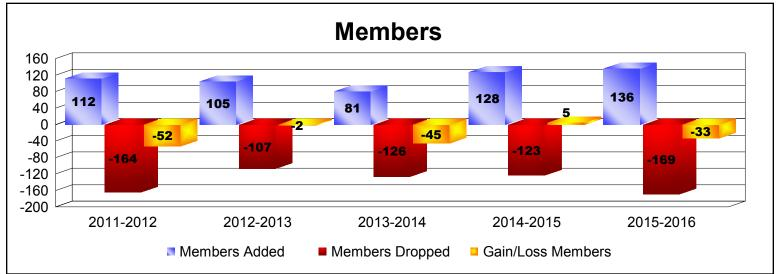
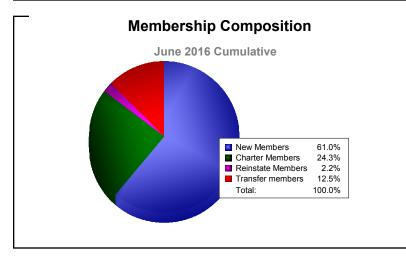
District 107 D

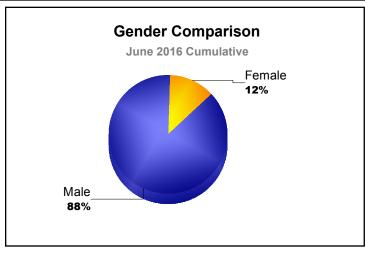
As of June 2016 Cumulative

Year	New Clubs	Dropped Clubs	Gain/ Loss Clubs	New Members	Charter Members	Reinstate Members	Transfer Members	Total Member Added	Total Members Dropped	Gain/ Loss Members
2011-2012	0	-1	-1	81	0	3	28	112	-164	-52
2012-2013	0	-2	-2	97	0	2	6	105	-107	-2
2013-2014	0	0	0	75	0	3	3	81	-126	-45
2014-2015	1	0	1	104	22	0	2	128	-123	5
2015-2016	1	0	1	83	33	3	17	136	-169	-33
Average	0	-1	0	88	11	2	11	112	-138	-25









MBR0065 Page 1 of 1 9/15/2016 10:42:28AM